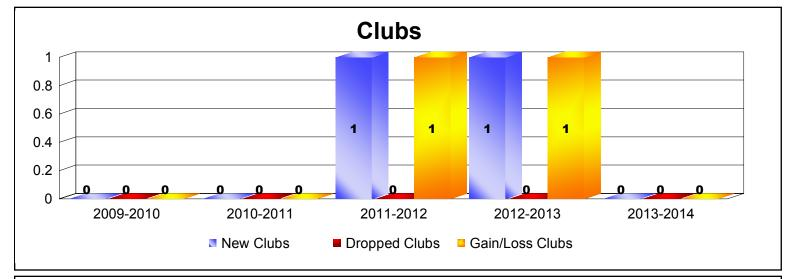
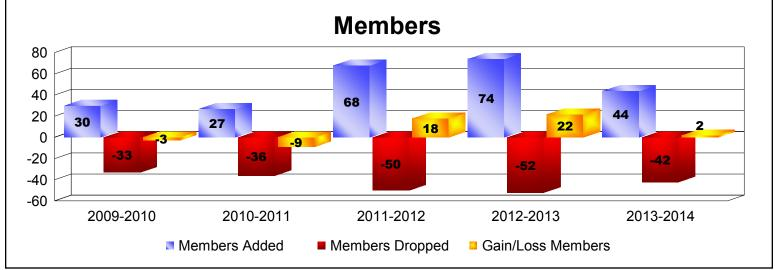
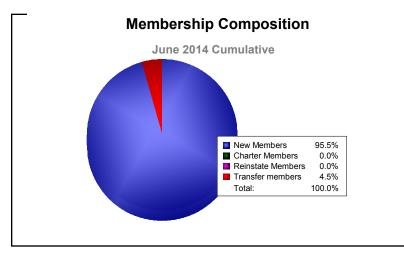
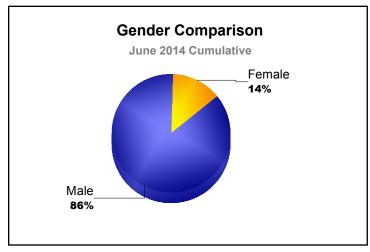
District 113 As of June 2014 Cumulative

Year	New Clubs	Dropped Clubs	Gain/ Loss Clubs	New Members	Charter Members	Reinstate Members	Transfer Members	Total Member Added	Total Members Dropped	Gain/ Loss Members
2009-2010	0	0	0	30	0	0	0	30	-33	-3
2010-2011	0	0	0	26	0	0	1	27	-36	-9
2011-2012	1	0	1	27	38	1	2	68	-50	18
2012-2013	1	0	1	51	21	0	2	74	-52	22
2013-2014	0	0	0	42	0	0	2	44	-42	2
Average	0	0	0	35	12	0	1	49	-43	6









MBR0065 Page 1 of 1 9/2/2014 12:31:46PM